

Arkane 1650

The new generation of Arkane laminators offers unbeaten performances at this price level.

- Single side lamination with or without waste paper
- Simultaneous single side lamination and adhesive mounting
- Encapsulation in one run
- Application tape
- Colour background using colour viny
- Mounting onto boards up to 50 mm (2") thickness
- Use of thermal films on one side

Dedicated for application requiring high amount of pressure





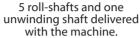
Arkane 1650



With our new even lighter self-blocking roll-shafts, you will save time while changing film. No tools are required unlike systems using locking rings or pivoting shafts needing a large space behind the machine.

Our roll-shafts can be used in any position of the machine and in both directions.







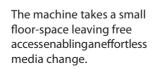
Storage of up to 4 film rolls easily reachable under the laminator.







Installed, it maintains the board flat after passing through the rollers. Removed, the prints can be rewound perfectly onto the roll take-up.



All adjustments are easy to reach. All film tension adjustment are maintained when changing the film reel. An easy insertion of the print thanks to the paper guide.

Squaring guide for processing rigid panels in series

Thick feeding tray with round edge to avoid damage to prints during lamination.

The graduation on the feeding tray matches those on the roll shafts.





The machine is delivered with a metal feeding tray in order to reduce material waste and to save time when installing the film on the machine.



The 50 mm (2") opening of the rollers offers a wider range of uses, even if you don't have a flat bed printing system in your workshop today.

The pressure adjustment system monitored electronically ensures a uniform spread of the pressure on the roller contact zone.





"Roll To Roll" Operation

An unwinding shaft can be used for feeding your prints in series.

Prints can be wound onto a carton core (Ø 57 or 76mm – 2 or 3") or not, this shaft can be positioned on one of the storage position or on a free position on the machine to preserve your prints from dust before lamination. Once laminated, the prints can be wound onto the roll-take-up shaft a few centimetre after their process and be taken safely to their next finishing stage.



In order to protect the laminating rollers from unsafe operation when not using a proper cutter, a safety cutter is delivered with the machine. The quality of your lamination job and your investment are preserved for years.



The feeding tray pivots upwards leaving a full and secure access to the machine when loading the film. In upper position, the driving motor is shut, preventing the operator from any injury during the operation.

KALA's expert advise.

Our expertise in engineering and the very high quality of the material used in our rollers offers the possibility to work at very high speed (6,2m/mn – 21 ft/mn).

A larger diameter of the roller does not bring a better lamination result.

We choose from the best steel in suitable diameter but with a determined thickness.

We cover the rolls with polymeric material with a high hardness and mould them according to a shape studied by our engineers in order to guarantee that the prints can be fed through the machine perfectly, even for long runs of print. Depending on the usage, our

polymeric material may have different characteristics (thermal conduction, non sticking surface, a high level of resistance to usage).

The combination of a high hardness and a uniform spread of the temperature on our roller guarantees a high level of quality in your finishing operation which other product may not offer, even with bigger roller diameter.

Once activated, the multi-function footswitch enables you to start laminating, leaving your hands free when feeding wider prints. Nonactivated, it may also switch off the driving motor without using the control board.





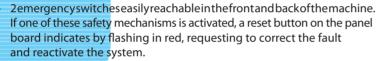






The operator works in complete safety with

- 4 levels of protection:
- Visible laser eye in front of the roller, stopping the motor when cut.
- Automatic safety when the feeding tray is in upper position that cuts the driving motor circuit.



The machine also uses a sound system to indicate the machine is about to go into reverse mode.



All functions of the machine are centralised on a very easy understandable control panel. Ideally positioned, it is very easy to reach.



Foot switch selection and power button (when switching the machine off, the upper roller automatically lifts up in order to preserve the rollers).

Selection of the working temperature and memorisation of the working parameters.

Elevation of the upper roller and pressure adjustment.

Speed adjustment, forward, stop and reverse, safety reset.

Specifications









ARKANE 1650

260 kg (573 lbs)

Maximum thickness document + board 50 mm (2") Maximum working width 171 cm (67") Maximum film width 165 cm (64")

Maximum length of the film reels usable 50 / 100 m (maximum diameter 23 cm/9")

maximum 114 mm (4.4") Diameter of the rollers

Temperature of the upper roller 20 to 140°C (68 to 284°F)

Heating time from 20°C (68°F) ambient temperature to 40°C (100°F)

5 + 1 unwinding shaft Number of self blocking shaft delivered

from 0.3 to 6.3 Adjustable speed m/mn Adjustable speed ft/mn from 0.9 to 21

Power W 1800

Voltage 230 or 110 V / 50-60 Hz Amperage 8A/230 V or 16 A/110V

Dimensions of the machine W 206 x D 82 x H 153 (cm) (inch) W 81" x D 32" x H 60"

Net weight of the machine

Shipping dimensions of the machine (cm) W 213 x P93 x H 170 (inch) L 84" x P 37" x H 66"

Machine weight for shipping 310 kg (683 lbs) Warranty 1 year

Made in France, CE certified in compliance with the Machine and the Electromagnetic Compatibility Directives CEM.

Roll to Roll system delivered as standard with the machine.







